Since 1976



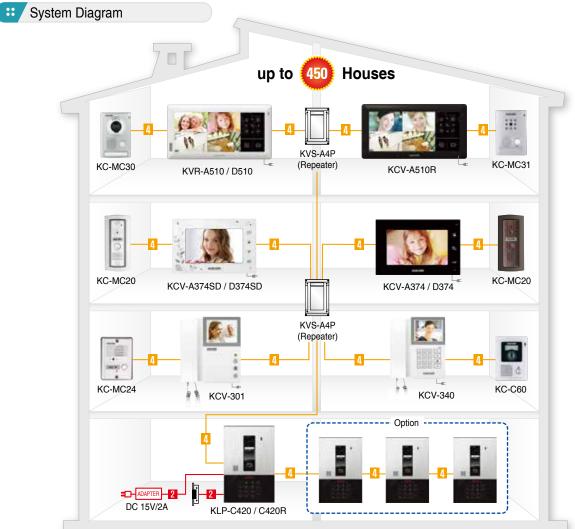


4Wire Common Gate Lobbyphone KLP-C420 Series

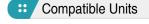
- Stylish design with Touch button keypad
- Keypad Backlight on automatically at night
- Up to 450 Houses connection
- Easy to install only with 4 wires of BUS system
- Audio & Video Conversation with Visitor
- Door open Function by Access Code or by RF card(*KLP-C420R)
- White LED on to help a user to identify the visitor well at night
- Extension the same Lobbyphone up to 4 units
- Camera Angle adjustable



Original Version



* Number of extension units for each house is equivalent with the number when the main monitor is used with a door camera for a single house. For example, KCV-A374 supports up to 2 monitors and 2 sub audio phones.







KVR-A510 / D510 KCV-A510R



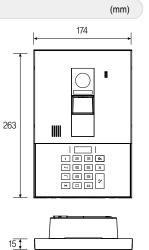
KCV-A374 / D374



Lobbyphone KLP-C420 Series

IIII

: Dimension



:: Specifications

Model No.	KLP-C420		KLP-C420R	
Input Power	DC 15V±1V			
	Standby : Max. 2W		Standby : Max. 3W	
	Operation : Max. 6W		Operation : Max. 7W	
Communication Method	KOCOM PROTOCOL DATA TX/RX Mode			
Speak Mode	Hands free type			
Timer	Call Duratin Time : 180 seconds			
TIMO	(Call Waiting Time depends on a wall pad interocked.)			
Housing Material	Aluminium (A/L), PC, ABS			
Dimension(mm)	174(W) x 263(H) x 15(D) / Box : 200(W) x 270(H) x 85(D)			
Operation Temperature	-20°C ~ +50°C			
LED Lighting Functions	10Key LED : It turns on when operating a key.			
	Mode-Lamp LED : It turns on below a certain illuminance.			
	Camera LED : It turns on when calling a house at a low minance.			
Angle of View	It controls an angle at a direction of up, down, right and left.			
RF Card Interlocking	N/A		13.56 MHz	
Monitor Connection	KVM-301, KCV-301, KVM-340, KCV-340, KCV-A374/D374,			
	KCV-A374SD/D374SD, KCV-A510R, KVR-A510/D510			
	Using Guard Station KAM-D340	Color Monitor :		
		(4.3") KCV-434/D434,		
		KCV-434SD/D434SD,		
		KCV-454/D454,		
		(7") KCV-504/D504, KCV-544		
		Doorphone : KDP-602GD		

Repeater KVS-A4P / KVS-A8P



:: Specifications

Model No.	KVS-A4P	KVS-A8P	
Input Power	DC 13V±2	DC 13V±2V	
	Operation : Max. 6W	Operation : Max. 7W	
Wall Pad Connection	connect maximum 4EA (House 1 ~ House 4)	connect maximum 8EA (House 1 ~ House 8)	
Data Mode	Lobby Phone and KOCOM Protocol Data TX/RX Mode		
Dimension(mm)	90(W) x 145(H) x 40(D)		
Operation Temperature	-10°C ~ +50°C		
LED Lighting Functions	Power LED : It checks the input state of the power.		
	Lobby LED : It checks the connection state of the lobby.		
	House LED : It checks the connection state of the house.		



KOCOM CO., LTD.

Head Office KOCOM BLDG., 22, Arayuk-ro, Gochon-eup, Gimpo-si, Gyeonggi-do, 415-816, Korea TEL:+82-2-6675-2211 | FAX:+82-2-6675-2000 | E-mail:export@kocom.com | www.kocom.com *This catalog is based on the date as shown in the right and specifications are subject to change without notice for quality improvement. P0402